NHS Scotland Assure Quality in the healthcare environment



# Domestic Scheduling Tool

**Belinda O'Shea** Facilities Support Manager

Christina Cox Domestic Manager

Michael Everden Programme Manager NHS Lanarkshire

## Agenda

- 1. Background
- 2. Introduction
- **3.** Case Study Monklands Hospital
- 4. NHS Lanarkshire perspective
- **5.** Basic functions
- 6. Next steps
- 7. Questions





### Background



A digital system which:

- supports the governance of a clean environment
- removes requirement for paper schedules
- consistent scheduling across the Board
- evidence based for achievement of standards
- status reports to meet governance requirements
- assurance tasks are completed
- operational service delivery
- flexible and controlled by local Board administrator/s







## HFS - Lanarkshire

- 1. collaborative working
- 2. learning opportunity
- 3. benefits/challenges for Boards
- 4. adapting the concept from an operational perspective
- 5. support mechanisms



#### Introduction

The Domestic Scheduling Tool:

- 1. web-based tool removes the need for paper schedules
- 2. assurance that the scheduled tasks have been completed
- 3. schedules auto-generate the required daily tasks
- 4. data is collated into management information via a dashboard
- 5. location data from current systems (or stand alone)








### **Case Study – Monklands Hospital**

- 1. four wards: AMRU, Ward 2,16 and A&E
- 2. collaborative working
- 3. lessons learnt

NHS Scotland Assure

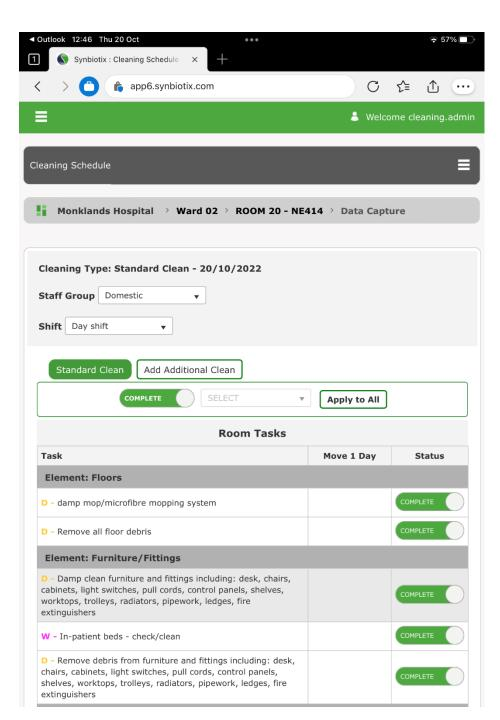
4. key development

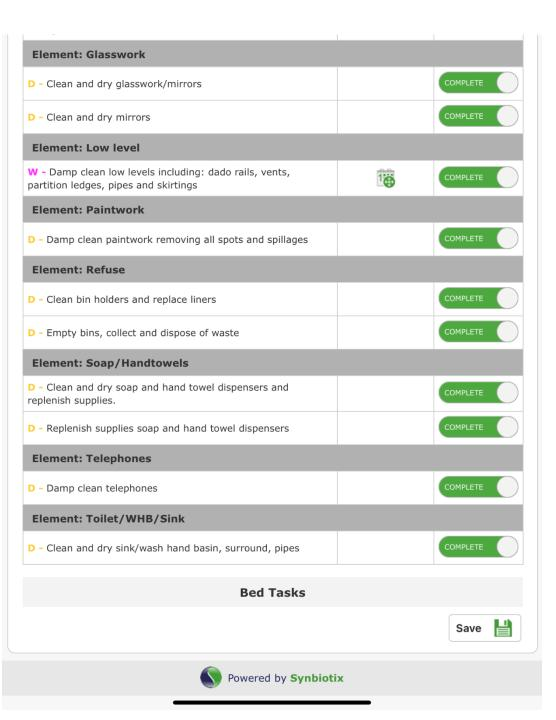


🖁 Welcome cleaning.admin

Ward /Department					Wee	ek Co	mme	ncing							-													
Ward 2		SUN	DAY			MON	IDAY			TUES	5DAY		r.	/EDNI	ESDA	Y		THUR	SDAY	,		FRI	DAY			SATU	RDA	,
Code B	Full	By	s	By	Full	By	s	Ŷ	Full	By	s	By	Full	By	s	By	Full	By	s	By	Full	By	s	By	Full	By	τs	By
Area	đ.	в	T.S	•	ų,		T.S	B	ų,	8	T.S	•	Ŀ	8	T.S	•	ų,	8	T.S	8	Ŀ	8	T.S	•	4	8	Ĥ	•
Beverage Trolley																												
 Trolley																												
Staff Sanitary																												
Room 1 & Anti room																												
Room 1 Sanitary																												
Room 2 & Anti room																												
Room 2 Sanitary																												
Room 3 & Anti room																												
Room 3 Sanitary																												
Room 4 & Anti room																												
Room 4 Sanitary																												
Room 5 & Anti room																												
Room 5 Sanitary																												
Room 6 & Anti room																												
Room 6 Sanitary																												
Room 7 & Anti Room																												
Room 7 Sanitary																												

Date	Room	Comments			Details of Action Taken	Task No	Date Rectified	Time Rectified	Rectified By





B 1 Bed Area/Clinical Clean and Dirty utility areas/Ward corridor and stairs	Мо	Tu	We	Th	Fr	Sa	Su
Empty bins, collect and dispose of waste, clean holders, replace liners	•	•	•	•	•	•	•
Clean high levels including wall surfaces, ledges, window ledges, cabinets, furnishings, pipes, direction signs, curtain rails, partition ledges		•					
Clean and dry sink/wash hand basin, surround, pipes, mirror, soap and towel dispensers	•	•	•	•	•	•	•
Replenish supplies	•	•	•	•	•	•	•
Remove debris and damp clean furniture, fixtures and fittings including: door handles,beds, chairs, over chair tables, light switches, control panels, pictures,	•	•	•	•	•	•	•
Clean all wheels and castors			•				

ID	Code	Name	Active	Room code	Mon - Fri	Mon - Fri	Weekend	Weekend
					Day shift	Back shift	Day shift	Back shift
•	•	<b>~</b>	-	<b>↓</b> 1	-	-	-	-
834657	NE568	Ward 2 DSR	Yes	A12	Х	х	X	X
834653	NE564	Clinette	Yes	A3		х		
855930	NH118	Clinette WC	Yes	A3		х		
834609	NE415	Room 20 WC	Yes	A3	х	х	X	X
834612	NE418	Room 19 WC	Yes	A3	Х	Х	X	X
834613	NE419	Room 18 WC	Yes	A3	Х	Х	X	X
855925	NE452	Room 16 WC	Yes	A3	х	х	X	X
855923	NE455	Room 15 WC	Yes	A3	Х	х	X	X
855921	NE457	Room 14 WC	Yes	A3	Х	х	X	X
855919	NE461	Room 12 WC	Yes	A3	Х	Х	X	X
855911	NE464	Room 11 Shower	Yes	A3	х	х	X	X
855912	NE465	Room 11 WC	Yes	A3	х	х	X	X
055000	115 100	D 40.01	14	10			v	v

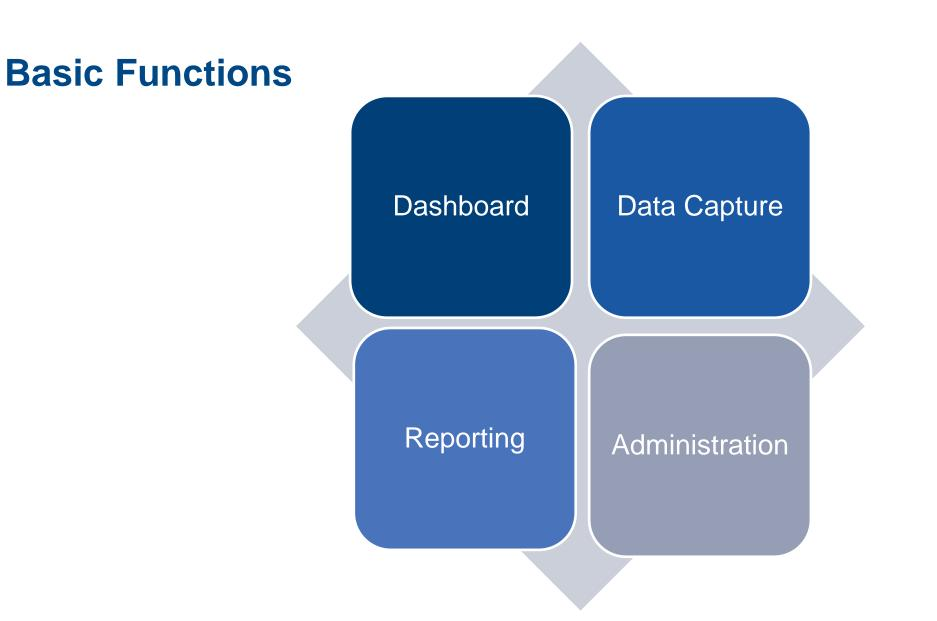
### **NHS Lanarkshire**

- 1. introduction of system into the environment
- 2. basic fundamentals
- 3. practical lessons
- 4. flexibility
- 5. resource requirement
- 6. what do we want to achieve













#### **Basic Functions- System Demo**

## https://app6.synbiotix.com/Lanarkshire/Login.aspx?sig nedOut=true



NHS Scotland Assure

#### Next steps

#### Lanarkshire

- continue with concept
- staff engagement
- wider clinical engagement
- further roll out

#### HFS

- ongoing support
- build knowledge
- full review

#### **Developer**

manage system

NHS

National Services Scotland

- ongoing support
- key development



# **Questions**?

NHS Scotland Assure