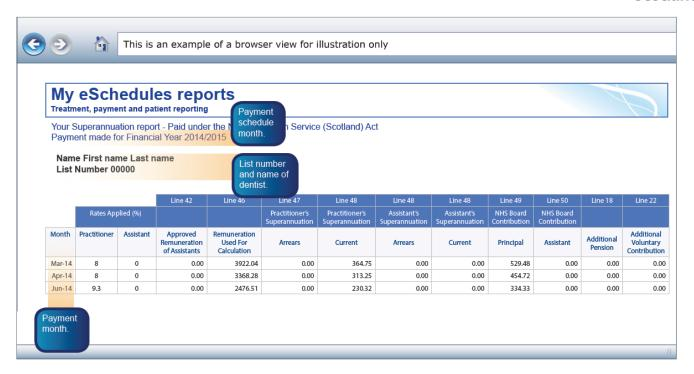




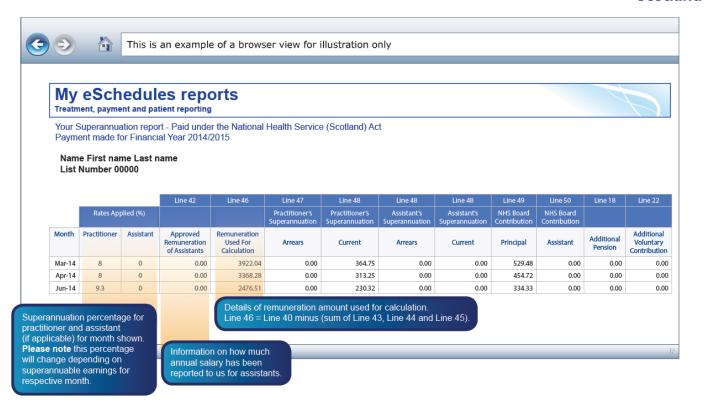
The layout for this guidance is based on the portable document format (PDF) report output, and there may be cosmetic differences when viewing the online report.





Your eSchedules guidance I Superannuation Report

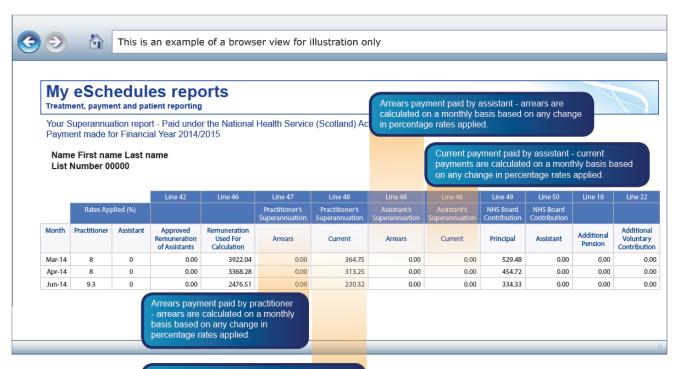
The layout for this guidance is based on the portable document format (PDF) report output, and there may be cosmetic differences when viewing the online report.



Your eSchedules guidance I Superannuation Report



The layout for this guidance is based on the portable document format (PDF) report output, and there may be cosmetic differences when viewing the online report.



Current payment paid by practitioner - current payments are calculated on a monthly basis based on any change in percentage rates applied.

Your eSchedules guidance I Superannuation Report



The layout for this guidance is based on the portable document format (PDF) report output, and there may be cosmetic differences when viewing the online report.

